

PowerKit Engine 3M10 Series

General Specifications

Bore & Stroke 105x120 mm

Displacement 3.12 L

Cylinder Number 3

Compression Ratio 15.5:1

Fuel System Mechanical Pump

Governor Mechanic/Electronic

Aspiration NA/T/TA

Emission Standard EU Stage II



Engine Speed	Engine Output		Typical	Engine	Engine Output		Typical
	Prime(PRP)	Standby(ESP)	Generator Output(ESP)	Speed	Prime(PRP)	Standby(ESP)	Generator Output(ESP)
(rpm)	kWm	kWm	kWe/kVA	(rpm)	kWm	kWm	kWe/kVA
1500	30	33	26/33	1800	36	40	33/42
1500	45	50	44/55	1800	50	55	44/55
1500	55	61	53/66	1800	64	70	60/75

Standard Equipment

Engine and block

Cast iron gantry type structure block

One-piece forged crankshaft

Separate cast iron cylinder heads and wet liners

Aluminium alloy pistons with gallery oil cooling

Cooling system

Thermostatically-controlled system with belt driven coolant pump and pusher fan

Lubrication system

Spin-on full-flow lub oil filter

Special design connector for oil heater and drawing off oil pump

Fuel system

In-line AD fuel injection pump

Duplex fine filter for better efficiency

Air intake and exhaust system

High performance silencer as standard

Stainless steel exhaust manifold shield for heat isolating

Electrical system

12V electric starter motors and battery charging alternator

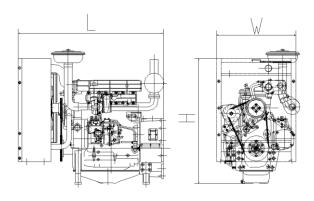
Standard sensor connector

Flywheel and housing

SAE3 flywheel housing and 11.5" flywheel

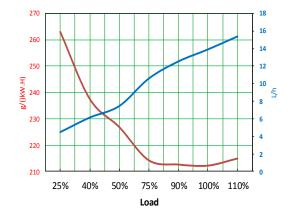


	NA	T	TA
Length	1152 mm	1129 mm	1241 mm
Width	738 mm	738 mm	839 mm
Height	996 mm	1030 mm	1030 mm
Net Weight	430kg	455kg	480kg

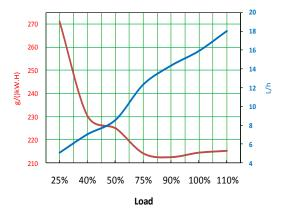




PowerKit Engine 3M10 Series



3M10G66-55kW/1500rpm



3M10G50-64kW/1800rpm

Manufacturer: Address:

SOCIETE INTERNATIONALE DES MOTEURS BAUDOUIN

Technoparc du Bregadan 13260 Cassis, FRANCE